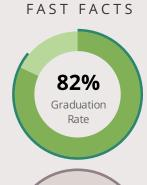
WEST CENTRAL CUSD 235

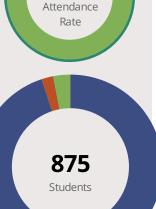
RR 1 72 BIGGSVILLE, IL 61418 9711 (309) 627-2371

Grades: P-12 Superintendent: Ralph Grimm



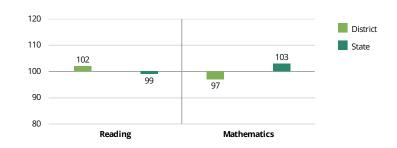


94%



Academic Growth

To measure the amount of academic growth a school's students demonstrate, Illinois compares students' performance on the ISAT from one year to the next. Scores over 100 indicate that students are improving relative to their grade level, for example by moving from Below Standards to Meets Standards.



Academic Success

	District	State
ISAT % Meets or Exceeds	57%	59%
PSAE % Meets or Exceeds	46%	54%
Graduation Rate	82%	86%
Post Secondary Enrollment	71%	70%
Ready for College Coursework	50%	46%

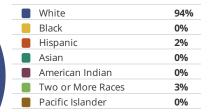
ISAT and PSAE show the percentage of students who meet or exceed state standards on these achievement tests

Graduation Rate is the percentage of students who graduate within 4 years.

Post-Secondary Enrollment is the percentage of students who enroll at colleges and universities.


Ready for College Coursework is determined by ACT benchmarks.

Student Characteristics





School Environment



Effective Leaders

Do principals and teachers implement a shared vision for success?

Collaborative Teachers

Do teachers collaborate to promote professional growth?

Ambitious Instruction

Are the classes challenging and engaging?

Supportive Environment

Is the school safe, demanding, and supportive?

Involved Families

Does the entire staff build strong external relationships?

Student Attendance and Mobility

Attendance Rate

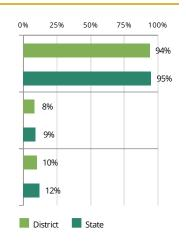
Rate at which students are present, not including excused or unexcused absences

Chronic Truancy Rate

Percentage of students who have been absent without valid reasons for 5% or more of regular school days

Student Mobility

Percentage of students who transfer in or out of the school during the school year, not including graduates



WEST CENTRAL CUSD 235

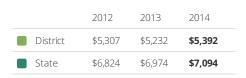
Schools in District

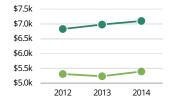
School Name	Grades	% Proficient	S
WEST CENTRAL ELEMENTARY SCHOOL	K-5	63.8%	٧
WEST CENTRAL MIDDLE SCHOOL	6-8	50.5%	

School Name	Grades	% Proficient
WEST CENTRAL HIGH SCHOOL	9-12	46.2%

District Finance

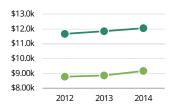
Instructional Spending per Pupil includes only the activities directly dealing with the teaching of students or the interaction between teachers and students.





Operational Spending per Pupil includes all costs for overall operations in this district, including Instructional Spending, but excluding summer school, adult education, capital expenditures, and long-term debt payments.

	2012	2013	2014
District	\$8,778	\$8,859	\$9,164
State	\$11,664	\$11,842	\$12,045



Educator Measures

In the last six years, schools in this district have been led by an average of **2 principal(s)** per school. In the last three years, an average of **87% of teachers** return to the same school from one year to the next.

Measures of teacher attendance and proficiency will be added to this report in 2015.

FOR MORE INFORMATION

Visit <u>IllinoisReportCard.com</u> to see additional details about each item of information for this school. There you will find charts spanning multiple years, detailed explanations, resources, more of the school's programs and activities, and powerful tools that let you dig deeper into data.

Most of this data has been collected by ISBE from school districts through data systems. Some information, such as the School Highlights, is entered directly by principals and can be updated throughout the year.