# WEST CENTRAL MIDDLE SCHOOL

오 PO BOX 179 STRONGHURST, IL 61480 0179 🕿 (309) 924-1681

# FAST FACTS 21% ready for next level State Avg. 22 average class size 80% teacher retention State Avg. 203 students

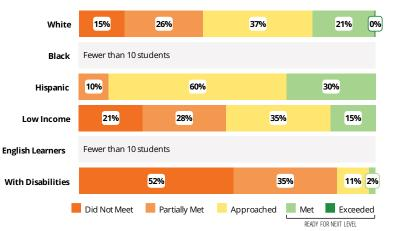
# Academic Success

All Illinois students in grades 3-8 take the PARCC assessment each year. High school students take the PARCC in specific Math or English Language Arts (ELA) courses.

School	16%	25%	38%	i	21% 0%
District	19%	27%	34%		19% 1%
State	14%	24%	28%	29%	4%
	Did Not Meet	Partially Met	t Approached	Met READY FOR NEX	

## Success by Student Group

This display shows PARCC performance levels for each student group. No data is shown for groups with fewer than 10 students.



## Student Characteristics

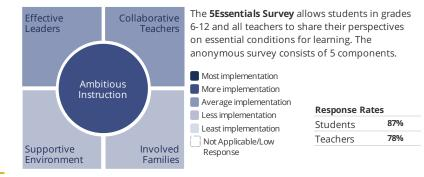
White	95%	Low Income
Elack	1%	English Learners
lispanic	3%	With Disabilities
Asian	0%	Homeless
American Indian	1%	
Two or More Races	2%	
Pacific Islander	0%	

# District: WEST CENTRAL CUSD 235

Grades: 6-8

Principal: Julia Burns Superintendent: PAULA MARKEY

#### School Environment





Effective Leaders

Do principals and teachers implement a shared vision for success?

### Average Collaborative Teachers

Do teachers collaborate to promote professional growth?

More	Ambitious	Instruction
------	-----------	-------------

Are the classes challenging and engaging?

#### Less Supportive Environment

Is the school safe, demanding, and supportive?

#### Involved Families

Does the entire staff build strong external relationships?

#### Student Attendance and Mobility

#### Attendance Rate

59%

0%

13%

1%

Less

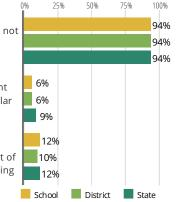
Rate at which students are present at school, not including excused or unexcused absences

#### **Chronic Truancy Rate**

Percentage of students who have been absent without valid reasons for 5% or more of regular school days

#### Student Mobility

Percentage of students who transfer in or out of the school during the school year, not including graduates



# WEST CENTRAL MIDDLE SCHOOL

#### School Highlights

#### Academic Courses

West Central Middle School offers students opportunities to address their emotional, physical and social needs as well as their ongoing educational needs. Along with basic core classes, students are provided with a variety of exploratory courses.

Choices - Drug/Alcohol Awareness, Health Education Courses

#### **Career Development Courses and Programs**

#### **District Finance**

**Instructional Spending per Pupil** includes only the activities directly dealing with the teaching of students or the interaction between teachers and students.



**Operational Spending per Pupil** includes all costs for overall operations in this school's district, including Instructional Spending, but excluding summer school, adult education, capital expenditures, and long-term debt payments.



#### **Other Programs and Activities**

**Physical Education, Heath and Wellness** 

Bridgeway - Choices, Department of Natural Resources, Drama/Theatre, Family Nights, Junior Achievement, Learning Lab, Scholastic Bowl, Science Olympiad, Speech Team, Student Council, Student Council/Government

#### School Personnel Resources

Paraprofessional, Reading Teacher, Special Education Teacher

Boy's Baseball, Boy's Basketball, Boy's Football, Boy's Track & Field,

Girl's Basketball, Girl's Track & Field, Girl's Volleyball

#### Educator Measures

This school has had **1 principal(s)** over the past 6 years. In the last three years, an average of **80% of teachers** return to this school each year.

#### **School Awards**

#### Facilities

Athletics

2012 2A Baseball State Runner-Up, Rachel Reynolds - Pamela J. Farris Rural Schools Classroom Library Award, Zach Vancil 1st place in the 400 meter dash for 2013

# FOR MORE INFORMATION

Visit <u>IllinoisReportCard.com</u> to see additional details about each item of information for this school. There you will find charts spanning multiple years, detailed explanations, resources, more of the school's programs and activities, and powerful tools that let you dig deeper into data. Most of this data has been collected by ISBE from school districts through data systems. Some information, such as the School Highlights, is entered directly by principals and can be updated throughout the year.