WEST CENTRAL ELEMENTARY SCHOOL Q RR 1 72 BIGGSVILLE, IL 61418 9711 **(309)** 627-2371

Grades: K-5 District: WEST CENTRAL CUSD 235

Principal: Mr.Ralph Grimm Superintendent: Ralph Grimm

FAST FACTS

64%

Proficient On

ISAT

18

Average Class

Size

96%

Attendance

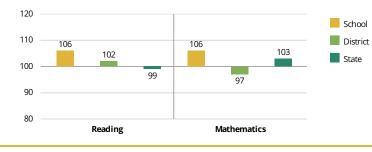
Rate

363

Students

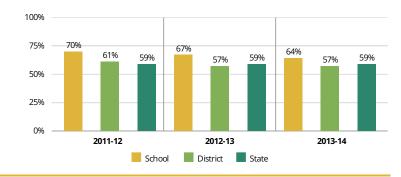
Academic Growth

To measure the amount of academic growth a school's students demonstrate, Illinois compares students' performance on the ISAT from one year to the next. Scores over 100 indicate that students are improving relative to their grade level, for example by moving from Below Standards to Meets Standards.



Academic Success

The percentage of students who meet or exceed standards on the Illinois Standards Achievement Test (ISAT).



Student Characteristics

White	95%	Low Income	
Black	0%	English Learners	
Hispanic	2%	With Disabilities	
Asian	0%	Homeless	
American Indian	1%		
Two or More Races	3%		
Pacific Islander	0%		

School Environment



Collaborative Teachers

Do teachers collaborate to promote professional growth?

	Ambitious Instruction
Are the classes	challenging and engaging?

Supportive Environment Is the school safe, demanding, and supportive?



Does the entire staff build strong external relationships?

Student Attendance and Mobility

Attendance Rate

60%

0%

12%

2%

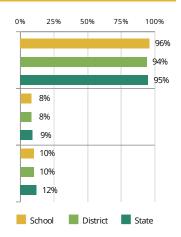
Rate at which students are present, not including excused or unexcused absences

Chronic Truancy Rate

Percentage of students who have been absent without valid reasons for 5% or more of regular school days

Student Mobility

Percentage of students who transfer in or out of the school during the school year, not including graduates



After School Enrichment Program, After School Homework

Assistance Program, Band, PBIS Program, Rtl Interventions,

WEST CENTRAL ELEMENTARY SCHOOL

School Highlights

Academic Courses

Title 1 Programs

Career Development Courses and Programs

District Finance

Instructional Spending per Pupil includes only the activities directly dealing with the teaching of students or the interaction between teachers and students.



Operational Spending per Pupil includes all costs for overall operations in this school's district, including Instructional Spending, but excluding summer school, adult education, capital expenditures, and long-term debt payments.

				\$13.0K			
	2012	2013	2014	\$12.0k - \$11.0k -	•—		•
District	\$8,778	\$8,859	\$9,164	\$10.0k			
State	\$11,664	\$11,842	\$12,045	\$9.00k - \$8.00k -	•—		-••
				\$0.00K	2012	2013	2014

+120

Other Programs and Activities

Physical Education, Heath and Wellness

Back to School Kick-Off, Donuts 4 Dad, Family Literacy/Movie Night, Family Nights, Muffins 4 Mom, Parent Associations, Pretzels with Parents, Stay-In School Program

School Personnel Resources

Paraprofessional, Pre-Kindergarten Teacher, Reading Teacher, Special Education Teacher, Speech Language Pathologist Intern, Student Dean

Educator Measures

In the last six years, **2 principal(s)** have led this school. In the last three years, an average of **92% of teachers** return to this school from one year to the next.

Measures of teacher attendance and proficiency will be added to this report in 2015.

FOR MORE INFORMATION

Visit <u>IllinoisReportCard.com</u> to see additional details about each item of information for this school. There you will find charts spanning multiple years, detailed explanations, resources, more of the school's programs and activities, and powerful tools that let you dig deeper into data.

Most of this data has been collected by ISBE from school districts through data systems. Some information, such as the School Highlights, is entered directly by principals and can be updated throughout the year.

School Awards Illinois Spotlight School - 2009 & 2010 Facilities

Athletics