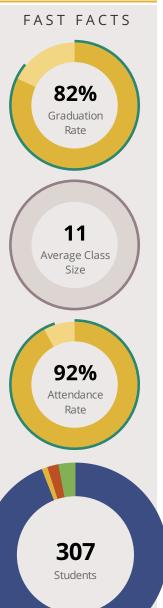
Principal: Mr. John Schneider

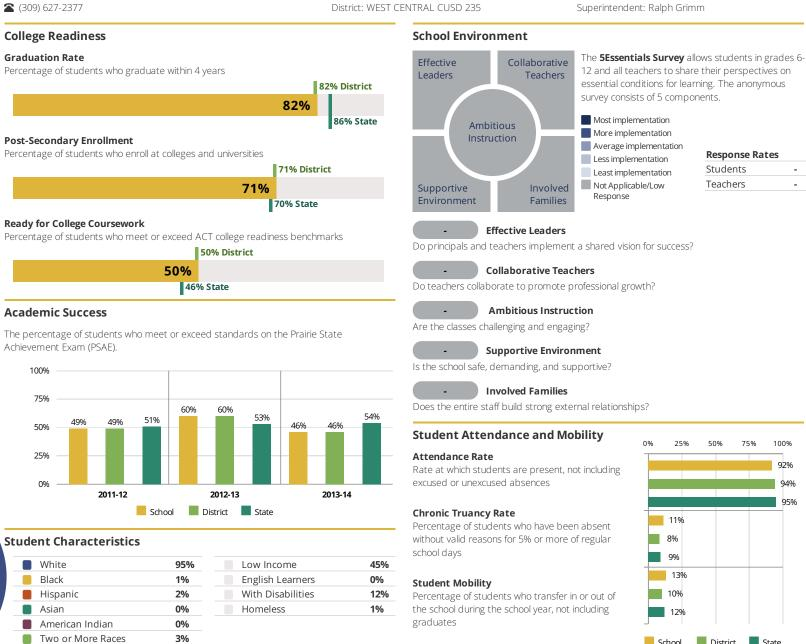
WEST CENTRAL HIGH SCHOOL

Pacific Islander

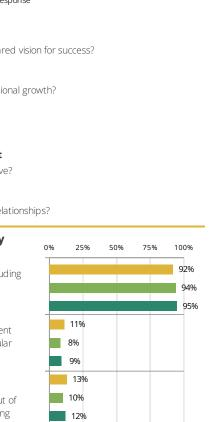
0%

♥ RR 1 72 BIGGSVILLE, IL 61418 9711 ▲ (309) 627-2377





Grades: 9-12



District State

School

Response Rates

-

-

Students

Teachers

WEST CENTRAL HIGH SCHOOL

School Highlights

Academic Courses

ACT/SAT Prep Courses, Band, Choir, Composition, Home Economics/Family and Consumer Science, Medical Terminology, Newspaper/Yearbook, Public Speaking, Sociology, Spanish I, Spanish I-II, Spanish I-III, Spanish I-IV, Supplemental Educational Services (SES) Tutoring

Health Education Courses, Spinning, Weight Lifting/Toning

Career Development Courses and Programs

Accounting II, Accounting I, Aquacultural Science and Technology, Basic Agricultural Science, Basic Horticultural Science, Biological Science Applications in Agriculture -Animals, Biological Science Applications in Agriculture -Plants, Carpentry I, Child Development and Parenting, Culinary Occupations I, Electrical Trades I, Greenhouse Production & Floral Design, Horticultural Production & Management, Introduction to Family and Consumer Sciences Careers, Introduction to Technology and Engi...

Boy's Baseball, Boy's Basketball, Boy's Bowling, Boy's

Football, Boy's Golf, Conditioning and Fitness Classes, Girl's Basketball, Girl's Bowling, Girl's Golf, Girl's Track & Field,

District Finance

Instructional Spending per Pupil includes only the activities directly dealing with the teaching of students or the interaction between teachers and students.

				\$7.5k			
	2012	2013	2014	\$7.0k	•		•
District	\$5,307	\$5,232	\$5,392	\$6.5k \$6.0k			
State	\$6,824	\$6,974	\$7,094	\$5.5k	•—		-•
				\$5.0k -	2012	2013	2014

Operational Spending per Pupil includes all costs for overall operations in this school's district, including Instructional Spending, but excluding summer school, adult education, capital expenditures, and long-term debt payments.

				\$13.0K			
	2012	2013	2014	\$12.0k \$11.0k	•—		
District	\$8,778	\$8,859	\$9,164	\$10.0k			
State	\$11,664	\$11,842	\$12,045	\$9.00k \$8.00k	•—		
				40.00K	2012	2013	2014

+42.01

Other Programs and Activities

Physical Education, Heath and Wellness

8-9th Grade Transition Workshops, Art Club, Career Education Events, Drama/Theatre, Family Nights, Marching Band, Math Club, National Honor Society, Scholastic Bowl, Tutoring Program

School Personnel Resources

Paraprofessional, School Guidance Counselor, Special Education Teacher, Vocational Coordinator

Educator Measures

In the last six years, **3 principal(s)** have led this school. In the last three years, an average of **84% of teachers** return to this school from one year to the next.

Measures of teacher attendance and proficiency will be added to this report in 2015.

FOR MORE INFORMATION

Visit <u>IllinoisReportCard.com</u> to see additional details about each item of information for this school. There you will find charts spanning multiple years, detailed explanations, resources, more of the school's programs and activities, and powerful tools that let you dig deeper into data.

Most of this data has been collected by ISBE from school districts through data systems. Some information, such as the School Highlights, is entered directly by principals and can be updated throughout the year.

School Awards Academic Improvement Award - 2011 Facilities

Athletics

Girl's Volleyball