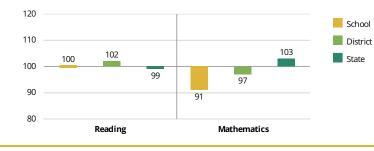
WEST CENTRAL MIDDLE SCHOOL

♥ PO BOX 179 STRONGHURST, IL 61480 0179 🖀 (309) 924-1681

FAST FACTS 50% Proficient On ISAT 23 Average Class Size 95% Attendance Rate 205 Students

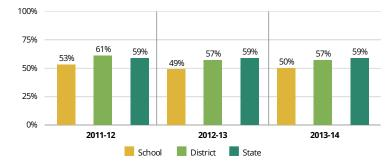
Academic Growth

To measure the amount of academic growth a school's students demonstrate, Illinois compares students' performance on the ISAT from one year to the next. Scores over 100 indicate that students are improving relative to their grade level, for example by moving from Below Standards to Meets Standards.



Academic Success

The percentage of students who meet or exceed standards on the Illinois Standards Achievement Test (ISAT).



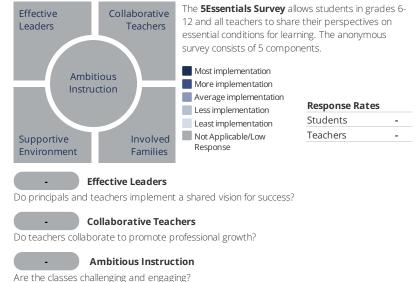
Student Characteristics

V	/hite	94%	Low Income
B	lack	1%	English Learners
H	lispanic	3%	With Disabilities
A	sian	0%	Homeless
A	merican Indian	1%	
T T	wo or More Races	2%	
P	acific Islander	0%	

Grades: 6-8 District: WEST CENTRAL CUSD 235

Principal: Jeff Nichols Superintendent: Ralph Grimm

School Environment



Supportive Environment Is the school safe, demanding, and supportive?

Involved Families

Does the entire staff build strong external relationships?

Student Attendance and Mobility

Attendance Rate

62%

0%

12%

0%

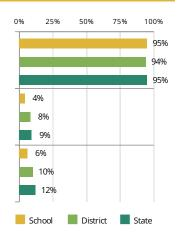
Rate at which students are present, not including excused or unexcused absences

Chronic Truancy Rate

Percentage of students who have been absent without valid reasons for 5% or more of regular school days

Student Mobility

Percentage of students who transfer in or out of the school during the school year, not including graduates



WEST CENTRAL MIDDLE SCHOOL

School Highlights

Academic Courses

West Central Middle School offers students opportunities to address their emotional, physical and social needs as well as their ongoing educational needs. Along with basic core classes, students are provided with a variety of exploratory courses.

Choices - Drug/Alcohol Awareness, Health Education Courses

Career Development Courses and Programs

District Finance

Instructional Spending per Pupil includes only the activities directly dealing with the teaching of students or the interaction between teachers and students.



Operational Spending per Pupil includes all costs for overall operations in this school's district, including Instructional Spending, but excluding summer school, adult education, capital expenditures, and long-term debt payments.

				\$13.0K -			_
	2012	2013	2014	\$12.0k - \$11.0k -	•—		
District	\$8,778	\$8,859	\$9,164	\$10.0k -			
State	\$11,664	\$11,842	\$12,045	\$9.00k - \$8.00k -	•—	-•-	
				foloolt	2012	2013	2014

+120

Other Programs and Activities

Physical Education, Heath and Wellness

Bridgeway - Choices, Department of Natural Resources, Drama/Theatre, Family Nights, Junior Achievement, Learning Lab, Scholastic Bowl, Science Olympiad, Speech Team, Student Council, Student Council/Government

School Personnel Resources

Paraprofessional, Reading Teacher, Special Education Teacher

Boy's Baseball, Boy's Basketball, Boy's Football, Boy's Track &

Field, Girl's Basketball, Girl's Track & Field, Girl's Volleyball

Educator Measures

In the last six years, **1 principal(s)** have led this school. In the last three years, an average of **82% of teachers** return to this school from one year to the next.

Measures of teacher attendance and proficiency will be added to this report in 2015.

FOR MORE INFORMATION

Visit <u>IllinoisReportCard.com</u> to see additional details about each item of information for this school. There you will find charts spanning multiple years, detailed explanations, resources, more of the school's programs and activities, and powerful tools that let you dig deeper into data.

Most of this data has been collected by ISBE from school districts through data systems. Some information, such as the School Highlights, is entered directly by principals and can be updated throughout the year.

School Awards

Facilities

Athletics

2012 2A Baseball State Runner-Up, Rachel Reynolds - Pamela J. Farris Rural Schools Classroom Library Award, Zach Vancil 1st place in the 400 meter dash for 2013